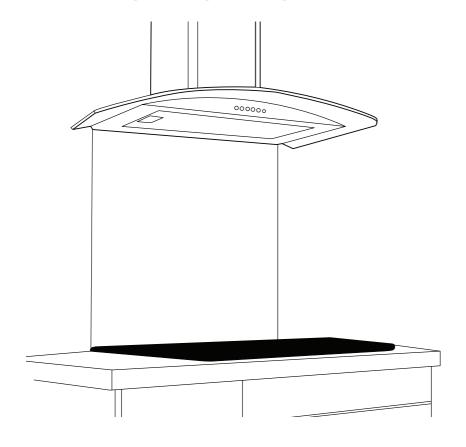
myappliances

USER MANUAL SPLASHBACK





Let's get started...

(D)	Getting started Before you start	04
	Before you start Safety	05 06

Q	In more detail Care and maintenance	07
	Care and maintenance	08



09

Getting Started...

Before you start	05
Safety	06

Before you start



Check the pack and make sure that you have all parts listed.



When you are ready to start, make sure that you have the right tools available, plenty of space and a clean dry and smooth area for installation.



After unpacking the appliance please check that it is not damaged. If in doubt, do not use the appliance but contact Customer Services on 0844 800 1128 (UK), 1 800 535542 (Ireland) and 01 56 48 02 60 (France)

You will need





CAUTION: Always ensure the product is securely installed before use.



Self adhesive tape is a fixation support until the silicone sealant has set



Domestic use only



If this product contains glass, please take care when fitting or handling to prevent personal injury or damage



The hob must not be used for 24 hours after the splashback has been installed



Wait 24 hours before removing the protective film

In more detail...

Care and maintenance

08

Care and maintenance

- Clean Stainless Steel using non-corrosive, liquid detergent or a special stainless steel cleaner and avoid the use of abrasive cleaning products.
- Clean glass with a damp cloth and mild soap. Dry with a soft clean cloth. Never use scourers, abrasives or chemical cleaners.

Appendix...

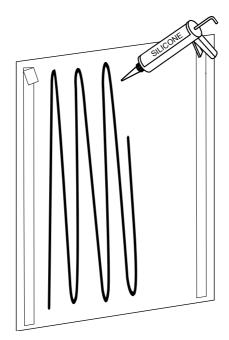
Installation

01

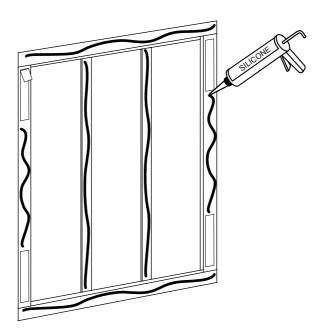


NOTE: Ensure walls are level and clean.



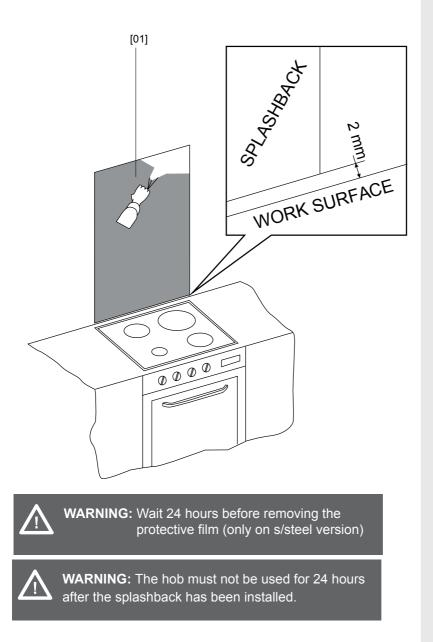


Glass



Stainless Steel

NOTE: The double sided tape supports the splash back while the silicone adhesive sets.



Note for Glass splashbacks:

If installing the glass splash back, then a 2mm gap needs to be left all the way around, so it can expand without pressing against anything which will cause internal stresses.

Note for S/Steel splashbacks:

Seal around the Splash Back with silicone sealant.



MYAPPLIANCES GB (E Unit 3 Normandy Landings, 3 Pope Street NORMANTON West Yorkshire WF6 2AG